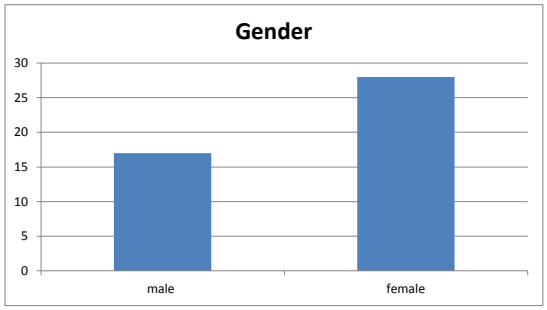
Gender
30
25
20
15
10
5
0
male
female

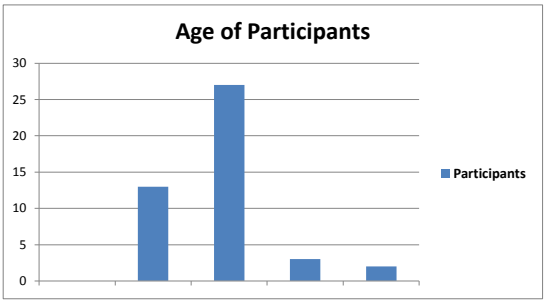
Age of Participants
30
25
20
15
10
5
0
Participants

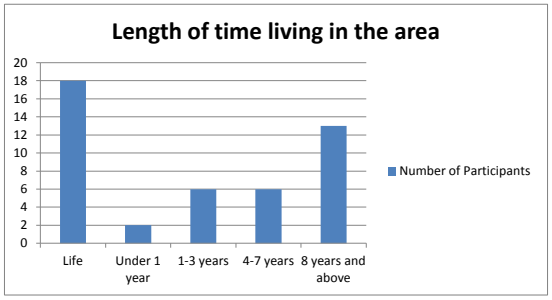
Length of time living in the area
20
18
16
14
12
10
8
6
4
2
0
Life
Under 1 year
1-3 years
4-7 years
8 years and above
Number of Participants

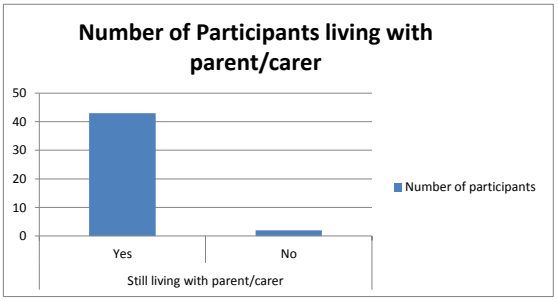
Number of Participants living with parent/carer
50
40
30
20
10
0
Yes
No
Still living with parent/carer
Number of participants

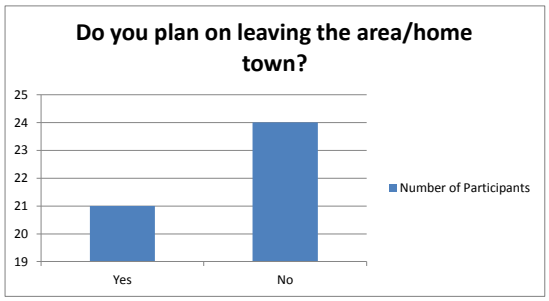
Do you plan on leaving the area/home town?
25
24
23
22
21
20
19
Yes
No
Number of Participants

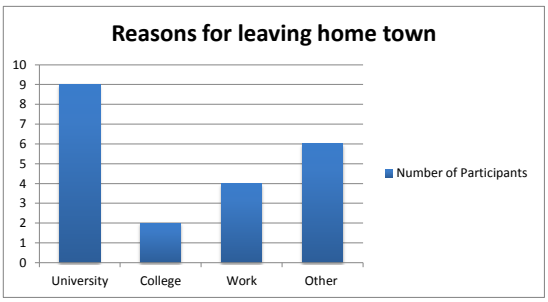
Reasons for leaving home town
10
9
8
7
6
5
4
3
2
1
0
University
College
Work
Other
Number of Participants

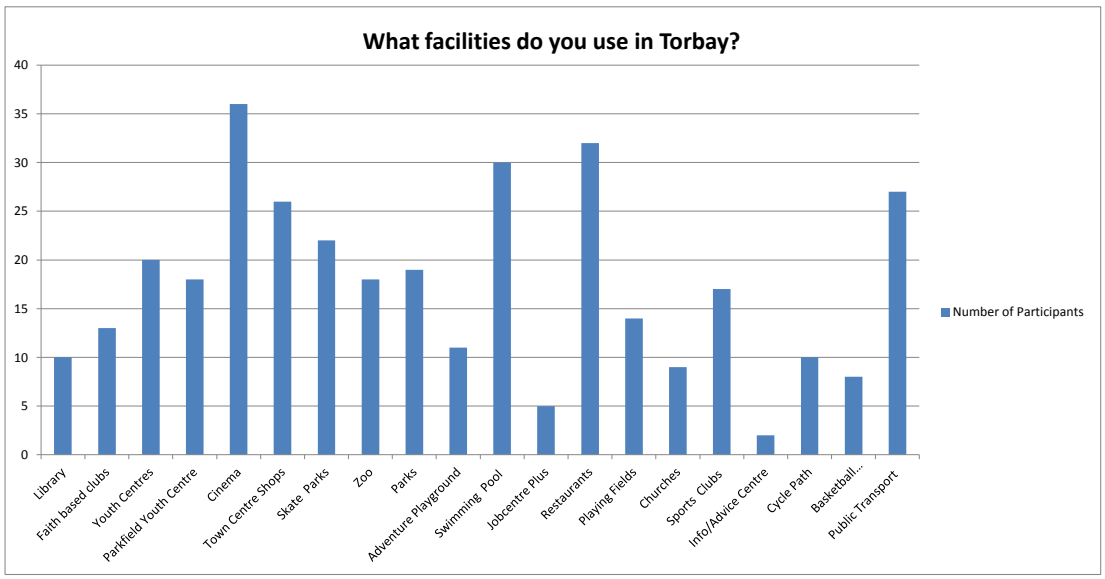
What facilities do you use in Torbay?
40
35
30
25
20
15
10
5
0
Library
Faith based clubs
Youth Centres
Parkfield Youth Centre
Cinema
Town Centre Shops
Skate Parks
Zoo
Parks
Adventure Playground
Swimming Pool
Jobcentre Plus
Restaurants
Playing Fields
Churches
Sports Clubs
Info/Advice Centre
Cycle Path
Basketball...
Public Transport
Number of Participants

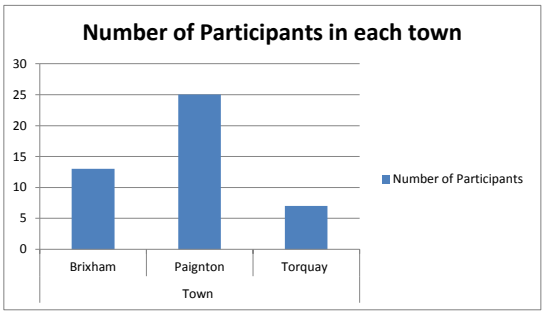
Number of Participants in each town
30
25
20
15
10
5
0
Brixham
Paignton
Torquay
Town
Number of Participants

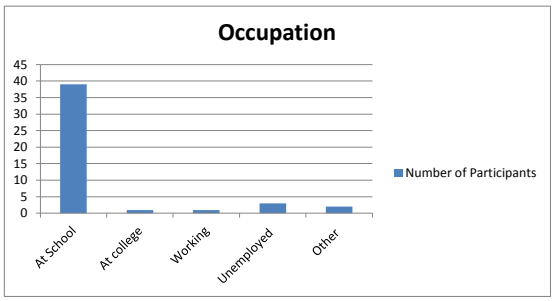
Occupation
45
40
35
30
25
20
15
10
5
0
At School
At college
Working
Unemployed
Other
Number of Participants

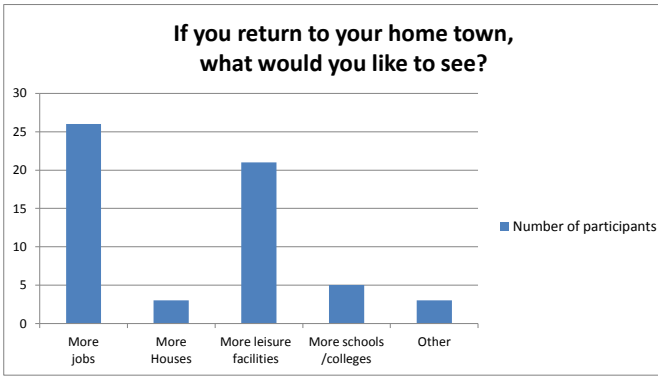
If you return to your home town, what would you like to see?
30
25
20
15
10
5
0
More jobs
More Houses
More leisure facilities
More schools /colleges
Other
Number of participants